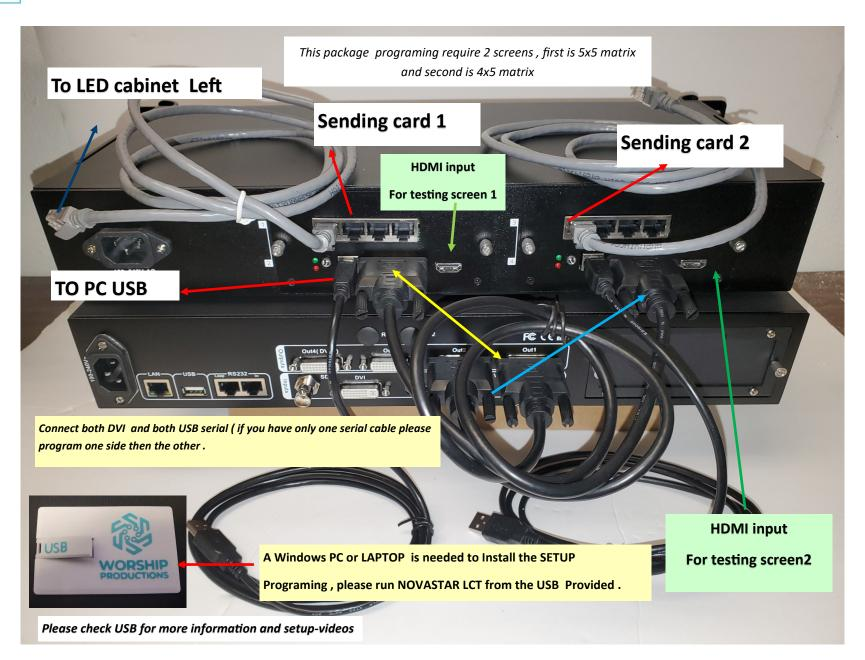
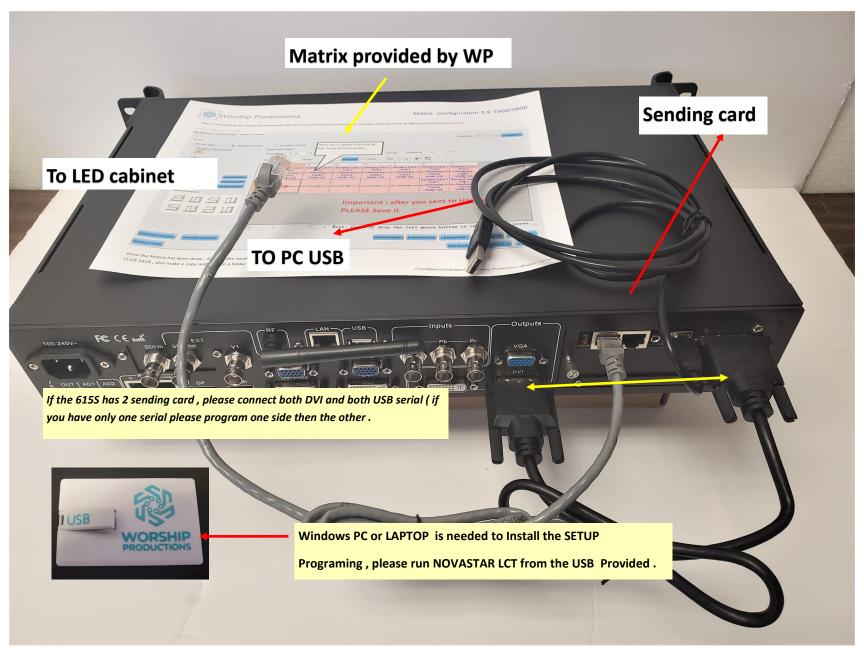
How to connect the 909 with 2 L600 to the Sending card and PC laptop



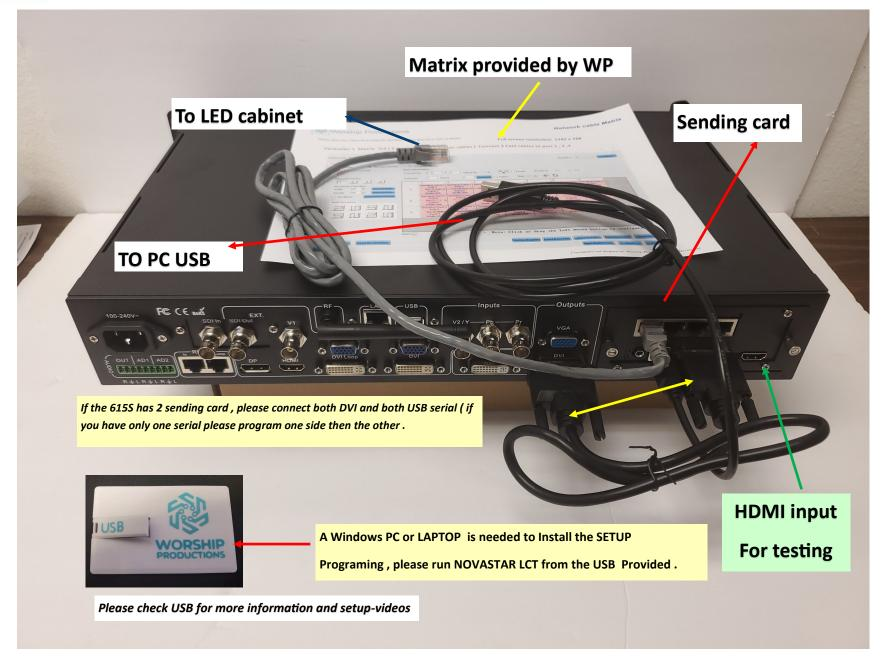



Video Processor 615 Settings

Port 1,2

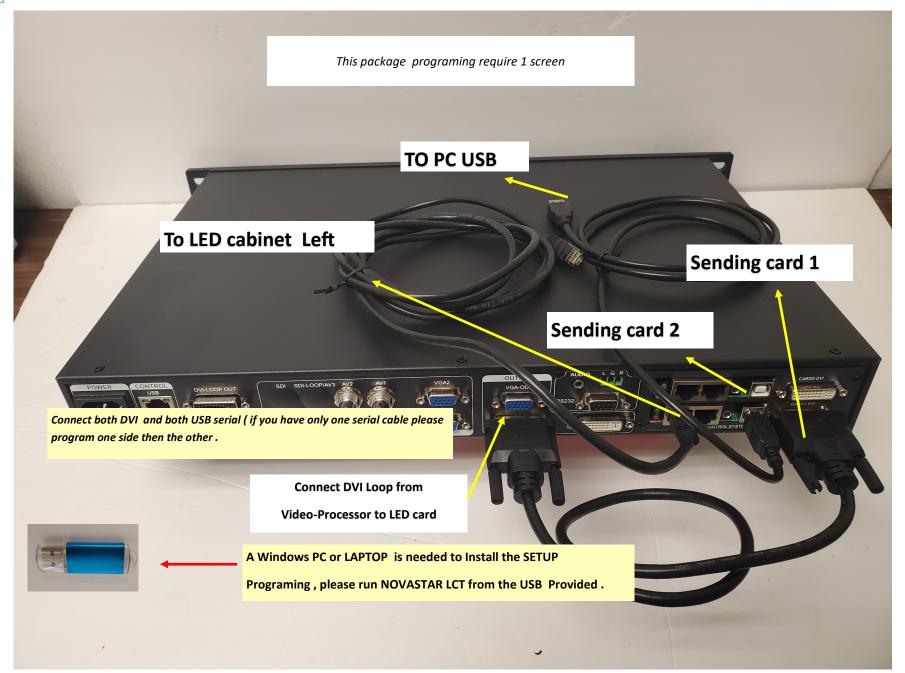









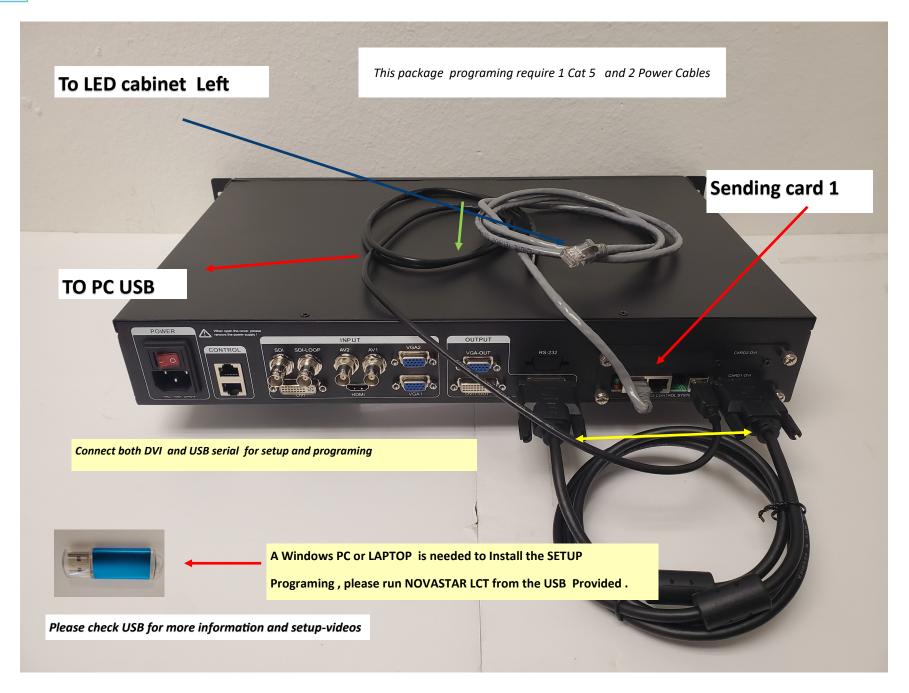
How to connect the 915 2 L300 Sending card and PC laptop



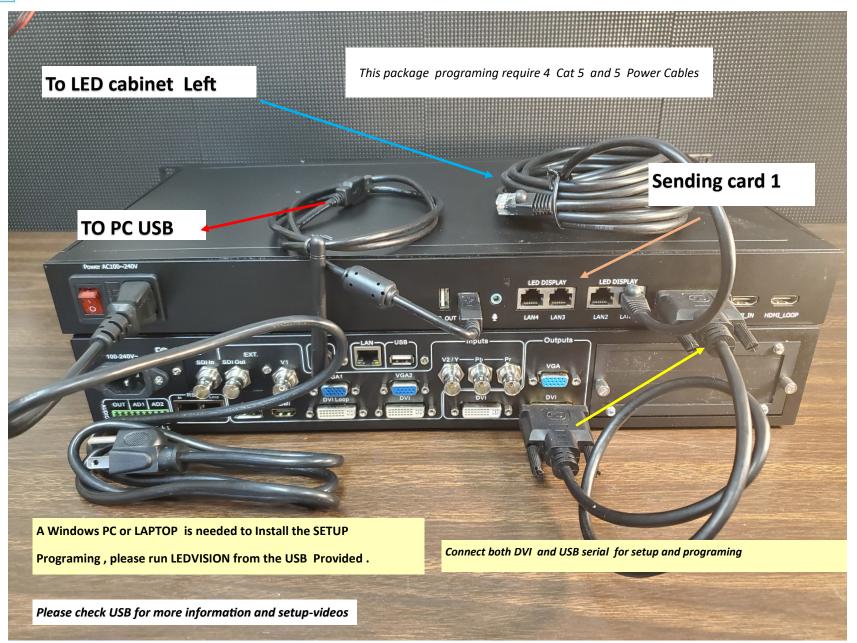
How to connect the /908/915 2 L300 Sending card and PC laptop



How to connect WP-505 Sending card Video Processor



How to connect 615 S- with Color light C4 Video Processor







Video Processor 909 Settings

Hallelujah Plus 9x5 using 2 DVI P2.5

Select Output Image in 909—then Put the total LED resolution , then select OUT1/OUT/2OUT/3/OUT4

	OUTPUT IMAGE DVI-1	Sender DVI 1
2.1	LED total width	2304
2.2	Led total Height	1280
2.3	Output Port	Out 1
2.4	Unit width	1536
2.5	Unit Height	1280
2.6	Unit H start	0
2.7	Unit V start	0
2.8	Auto calculation	ОК

	OUTPUT IMAGE DVI-3	Sender DVI 3
2.1	LED total width	
2.2	Led total Height	
2.3	Output Port	
2.4	Unit width	
2.5	Unit Height	
2.6	Unit H start	
2.7	Unit V start	
2.8	Auto calculation	

	OUTPUT IMAGE DVI-2	Sender DVI 2
2.1	LED total width	2304
2.2	Led total Height	1280
2.3	Output Port	Out 2
2.4	Unit width	768
2.5	Unit Height	1280
2.6	Unit H start	1536
2.7	Unit V start	0
2.8	Auto calculation	ОК

	OUTPUT IMAGE DVI-4	Sender DVI 4
2.1	LED total width	
2.2	Led total Height	
2.3	Output Port	
2.4	Unit width	
2.5	Unit Height	
2.6	Unit H start	
2.7	Unit V start	
2.8	Auto calculation	